

Kabbelaarsbank 11 3253 Ouddorp



Description

The MV Marine Mito 31 (by Pischel) is made by Italian brand MV Marine. This 2021 Rigid Inflatable Boat (RIB) is the fastest ever built, with two Mercury 450 V8 Racing engines. It is a sporty and stylish boat suitable for recreational use on both inland and coastal waters. The RIB has a modern and streamlined design with clean lines, a T-top and a stepped V-hull, allowing the boat to cut through the water more efficiently and achieve higher speeds with less drag and fuel consumption. The draft is 0.40 meters, making the boat suitable for shallow water as well.

In the spacious, open cockpit with seating and a table, you can relax and enjoy boating. There is a 2-burner gas stove and a sink. On the bow there is a sun deck, ideal for a bit of sunbathing when at anchor. Below deck there is a cabin with sleeping accommodation for two and a small toilet. The boat is equipped with several features, including a steering console with navigation equipment, an audio system, a swim platform with swim ladder and several storage compartments for belongings and equipment.

Navigation equipment:

AIS (Furuno), Compass (Riviers), GPS (Furuno), Log (Airmar P66 Dual-beam integrated in Furuno), Chartplotter (Furuno TZT12F), VHF Radio (Furuno FM-4800).

Staging and technical:

Anchor (Trefoil 10 - Stainless steel), Water pressure pump, 35 Battery charger (Mastervolt Chargemaster 12/25-3), Deck Shower, Hydraulic Flaps (Lenco), Shorepower connector, swimming ladder, cockpit table, Teak Deckhouse.

Specifications

YE,

2

W

3

FU

5

EN

5

AR	LENGTH
.021	9.35
IDTH	DRAFT
.20	0.40
JEL TANK CAPACITY	GUESTS CRUISING
635	10
	ENGINE MANUFACTURER
ABINS	Mercury F450R
	XLHC1.6BL
IGINE HOURS	HORSE POWER
68	2 X 450 CV



ТҮРЕ	BRAND	MODEL	GUESTS CRUISING	
Motorboat	mv marine	Mito 31 by pischel	10	
WOLDIDOUL	inv manne		10	
Dimensions / Performance				
FUEL CAPACITY (L)	TOP SPEED (ND)			
535	72			
Building / facilities				
HULL MATERIAL	HULL COLOR	DECK MATERIAL	AMOUNT OF CABINS	
Hypalon Neoprene	GRAY	GRP (Polyester)	1	
BERTHS				
2				
E ngine room				
ENGINE	NUMBER OF ENGINES HORSE POWER (CV)	ENGINE HOURS		
Mercury F450R XLHC1.6BL	2 x 450	58		
Electricity / air conditioning				



Navigation equipment					
GPS	TRACER	VHF	NAVIGATION COMPASS		
SPEEDOMETER	ANCHOR				
Galley / Laundry / En	tertainment				
FRIDGE					
Deck equipment					
BIMINI					
Safety equipment / r	niscellaneous				
BILGE PUMP					












Kabbelaarsbank 11 3253 Ouddorp









Kabbelaarsbank 11 3253 Ouddorp



























Kabbelaarsbank 11 3253 Ouddorp


















Kabbelaarsbank 11 3253 Ouddorp















Kabbelaarsbank 11 3253 Ouddorp