



+441932571141 sales@bateswharf.co.uk



Description

Power- Engine type Water-cooled, 4-stroke In-Line Four- Displacement 1,498 cm- Bore x stroke 83 x 69.2 mm- Compression ratio 10.6:1- Valve system DOHC, 16 valves- Fuel system Fuel Injection: 60 mm x 1- Ignition Digital- Starting System ElectricPerformance- Maximum power112 kW {152 PS} / 7,500 rpm- Maximum torque144 Nm {14.7 kgfm} / 6,000 rpmDimensions- L x W x H 3,152 x 1,181 x 1,153 mm- Fuel capacity 78 litres- Curb Mass 392 kgTrailer & Cover (in GBP inc VAT)- The trailer is available as a standard model or with upgraded tyres, wheels & custom paint.- Standard EXT750B 1,394 / Roller 1,450- Balloon Tyres EXT750B 1,507 / Roller 1,567- Alloys & Balloon Tyres EXT750B 1,668 / Roller 1,735- Colour Matched, Alloys & Balloon Tyres EXT750B 2,191 / Roller 2,387- Cover available - TBCDisclaimerThe Company offers the details of this vessel in good faith but cannot guarantee or warrant the accuracy of this information nor warrant the condition of the vessel. A buyer should instruct his agents, or his surveyors, to investigate such details as the buyer desires validated. This vessel is offered subject to prior sale, price change, or withdrawal without notice.

Specifications

2021 3.16

WIDTH

1.18



General

BRAND MODEL CURRENT LOCATION kawasaki Stx 160x jetski Poole, uk

Building / facilities

HULL MATERIAL


Fiberglass

Engine room


NUMBER OF ENGINES (CV)

0




























MODEL	Jet Ski STX 160 Series
Engine Type	1,498 cm ³ Water-cooled, 4-stroke In-Line Four DOHC, 16 valves
Bore x Stroke	83 x 69.2 mm
Compression Ratio	10.6:1
Maximum Power	112 kW {152 PS} / 7,500 rpm
Maximum Torque	144 N·m {14.7 kgf·m} / 6,000 rpm
Fuel System	Fuel Injection: Ø 60 mm x 1
Starting System	Electric
Jet Pump	Axial flow single stage
Jet Pump Thrust	4,130 N {421 kgf}
Capacity	3 persons
Fuel Capacity	78 litres
LxWxH	3,152 x 1,181 x 1,153 mm
Curb Mass	392 kg (STX 160) 392 kg (STX 160X) 398 kg (STX 160LX)
Colour(s)	New Gelcoat White / Sunbeam Red (STX 160) Ebony / Lime Green (STX 160X) Ebony / Candy Lime Green (STX 160LX)