





Specifications

YEAR

2005

CABINS

2

HORSE POWER

2 X 200 CV

LENGTH

13.60

BATHROOMS

1

WIDTH

4.17

ENGINE MANUFACTURER

YANMAR

DRAFT

1.05

ENGINE HOURS

972



General

TYPE BRAND MODEL CURRENT LOCATION

motor boat beneteau Swift trawler 42 Mandelieu la napoule

Dimensions / Performance

CRUISING SPEED (ND) TOP SPEED (ND)

11 15

Building / facilities

AMOUNT OF CABINS BERTHS BATHROOM(S)

2 6

Engine room

ENGINE NUMBER OF ENGINES HORSE POWER (CV) ENGINE YEAR ENGINE HOURS

YANMAR 2 x 200 2005 972

PROPULSION PROPELLERS FUEL BOW THRUSTER

Ligne d'arbre 3 pâles Diesel

Electricity / air conditioning

ENGINE BATTERY SERVICE BATTERY GENERATOR



Navigation equipment

GPS AUTO PILOT VHF NAVIGATION COMPASS

SONAR SPEEDOMETER ANCHOR FLYBRIDGE

Galley / Laundry / Entertainment

OVEN FRIDGE STOVE SINK

Deck equipment

WINDLASS SWIM LADDER TEAK DECK COCKPIT BIMINI TOP

DECK SHOWER SUNBATHING CUSHIONS

Safety equipment / miscellaneous


BILGE PUMP









Cannes











































Cannes

